Staterooms with an upper bed and sofa bed accommodate a maximum of four guests. Accessible staterooms with a sofa bed accommodate a maximum of three guests. Accessible suites with a sofa bed accommodate a maximum of four guests. Staterooms 1547, 1549, 1552, and 1554 have partially obstructed vie Staterooms 2130, 2132, 2134, and 2136 have roll-in showers, no bathtubs.

Deck plans are not drawn to scale. Deck numbers reflect upper guest levels. For an interactive deck plan experience and the most up-to-date deck plans, visit celebritycruises.com.

> 88 BASKETBALL COURT

> > 10

Deck 15

888e

(and the second second

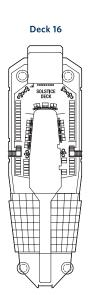
Ċ

ě

VIDEO

ELEVATORS

Ĝ, RESTRO



Deck 14

G)

) #&#

ELEVATORS

GENTS

- JOGGING TRACK

LADIES

1111

H H H MAST

E

Ì ELEVATORS LEVATORS

ļ

LADJES

Geogra

 $\langle \rangle$

2

8

 \subseteq

 \square

F

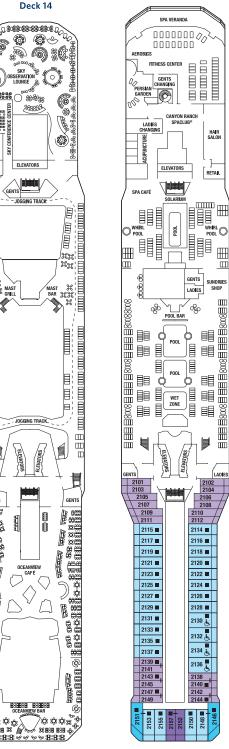
¢, , xx\$\$

888

د #

200008

000 **6**



Deck 12

S1 S2 C1 C2

HAIR SALON

RETAIL

Ш

Ш

■8008**■**

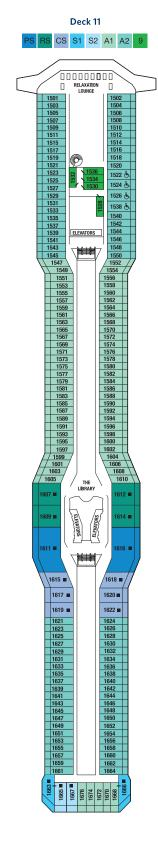
8

 \blacksquare

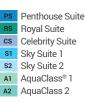
LADIE

Þ

SUNDRIE





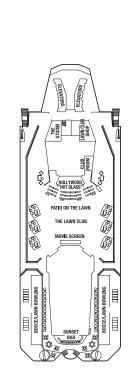


C1 Concierge Class 1 Concierge Class 2 C2 Concierge Class 3 C3 Family Veranda Stateroom sv Sunset Veranda Stateroom 1A Veranda Stateroom 1A 1B Veranda Stateroom 1B

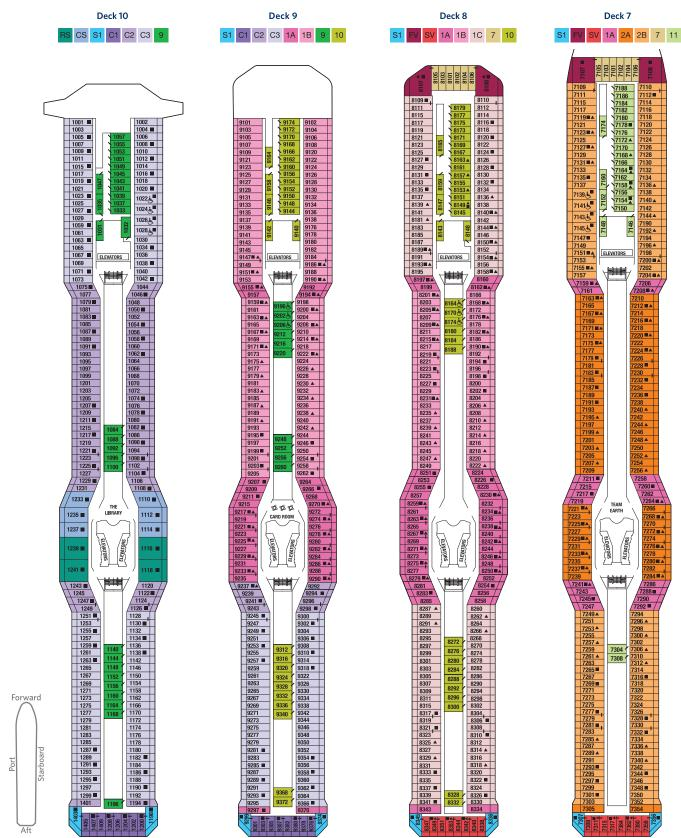
1C Veranda Stateroom 1C 2A Veranda Stateroom 2A 2B Veranda Stateroom 2B Veranda Stateroom 2C 2C 2D Veranda Stateroom 2D 7 Ocean View Stateroom 7 Ocean View Stateroom 8 8

Inside Stateroom 9 9 Inside Stateroom 10 10 11 Inside Stateroom 11 12 Inside Stateroom 12 Convertible Sofa Bed

- One Upper Berth
- Connecting Staterooms
- Inside Stateroom Door Location
- 👆 Wheelchair Accessible Stateroom Featuring Roll-In Shower



CELEBRITY SOLSTICE® DECK PLANS



112

4

118

32

34 36▲

138▲ 138▲ 140▲ 142 144▲

7190 7192▲ 7194 7196▲ 7198 7200■▲

7<u>202</u> 7204 ■▲

'206)8∎▲/

1.12

264

2

6∎▲

30

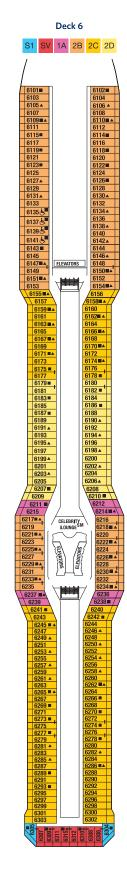
4

88 🔳 /

Staterooms with an upper bed and sofa bed accommodate a maximum of four guests. Accessible staterooms with a sofa bed accommodate a maximum of three guests. Staterooms 1001 and 1002 have partially obstructed veranda views. 2C Veranda Staterooms have partially obstructed veranda views. 2D Veranda Staterooms have obstructed veranda views.

Deck plans are not drawn to scale. Deck numbers reflect upper guest levels.

For an interactive deck plan experience and the most up-to-date deck plans, visit celebritycruises.com.



Penthouse Suite

C2

C3

SV

1A

Royal Suite

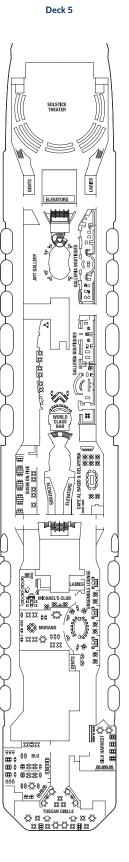
cs Celebrity Suite

S1 Sky Suite 1

s2 Sky Suite 2

A1 AquaClass® 1

A2 AquaClass 2





Inside Stateroom 9


Inside Stateroom 10

Inside Stateroom 11

12 Inside Stateroom 12

10

11



Convertible Sofa Bed

▲ One Upper Berth

L **Connecting Staterooms**

Inside Stateroom Door Location

占 Wheelchair Accessible Stateroom Featuring Roll-In Shower

C1 Concierge Class 1 Concierge Class 2 Concierge Class 3 Family Veranda Stateroom Sunset Veranda Stateroom Veranda Stateroom 1A

2A 2B 2C 1B Veranda Stateroom 1B

Veranda Stateroom 1C 2D 7

10

```
Veranda Stateroom 2D
    Ocean View Stateroom 7
8
    Ocean View Stateroom 8
```

Veranda Stateroom 2A

Veranda Stateroom 2B

Veranda Stateroom 2C

Deck 4